

High-Speed Cameras Help Digital Image Correlation Show Its Strength

By Nicholas Long, OEM Manager, and Doreen Clark, Sr. Product Manager, Vision Research

igital image correlation (DIC) is an optical measurement technique that allows fullfield analysis of a material's or structure's deformation, displacement, and strain. The popularity of the technique is growing, especially in the aerospace, defense, and automotive industries where DIC is used to test the strength and load response of various parts and materials. High-speed cameras and various software packages are helping DIC expand into new applications while also ensuring the technique delivers quality quantitative data.

DIC can be performed using either a single camera or multiple cameras that have been synchronized to record at various angles. Utilizing one camera will produce a 2-D image, for analyzing elongation, tensile strength or single plane distortion. Multiple camera systems, used more often in DIC, produce 3-D images and are used in applications such as vibration testing or distortion analysis on multiple planes. To perform DIC, a specially prepared random speckle pattern is applied to the surface of the sample and the movement of that pattern is recorded and analyzed to reveal areas of strain and displacements. Figure 1 (on the next page) shows an example of a random speckle pattern being tracked, and Figure 2 (on the next page) shows an example of how the tracking corresponds to measurements of strain and displacement.

While the traditional method of placing sensors directly on an object can gather strain and movement information, DIC offers a more practical approach with several advantages:

- 1. DIC is a non-contact technique, eliminating additional weight, electrical biases, and delicate sensor bonding.
- 2. DIC provides measurements from many points over an area, providing more information than sensors without the need to repeat measurements.
- 3. DIC delivers quantitative data suitable for engineering, including absolute measurements, not just relative data.
- 4. DIC is less time consuming and can be easily connected to the design cycle.

In many difficult applications, DIC can provide more quantitative information than traditional methods using sensors.

DEVELOPED BY: VISION RESEARCH

High-Speed Cameras Help Digital Image Correlation Show Its Strength

High-Speed Cameras Help Digital Image Correlation Show Its Strength

Figure 1: Spot tracking in images




Image courtesy of C.Y. Chang: L.C. Chen: W.C. Lee: and C.C. Ma. 2015. Measuring Full-Field Deformation and Vibration Using Digital Image Correlation

Figure 2: Graph of displacement and strain after deformation

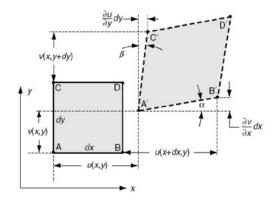


Image courtesy of C.Y. Chang; L.C. Chen; W.C. Lee; and C.C. Ma. 2015, Measuring Full-Field Deformation and Vibration Using Digital Image Correlation.

In many difficult applications, DIC can provide more quantitative information than traditional methods using sensors, making it a strong solution to gather accurate measurements. While each of the following examples exploits more than one DIC advantage, they are useful in highlighting a specific advantage. Also, due to the wide range in applications, they highlight uses of different cameras and software.

DIC ADVANTAGE #1: NON-CONTACT TECHNIQUE

DEMONSTRATED EXAMPLE - MEASURING VIBRATION IN A ROTATING STRUCTURE

Measuring the vibration data of rotating structures is challenging because traditional sensors such as strain gauges and accelerometers must pass signals through electrically noisy slip rings. Also, there is a limit to how many physical sensors can be attached to rotating structures without changing how the structure moves. Using traditional frequency analysis for this type of application adds another challenge because it requires measuring the dynamic excitation of the system. However, DIC is a non-contact technique, making it highly beneficial for collecting vibration data in this situation. Researchers from the University of Texas at Austin showed that DIC combined with a specialized analysis technique makes it possible to collect vibration data from a rotating blade and conduct modal analysis (Rizo-Patron, 2015).

The investigators used a pair of Vision Research Phantom Miro M310

high-speed digital cameras to capture images. These cameras can record 3,200 images per second at full 1280 x 800 pixel resolution. Images were processed using the LaVision DaVis 8.2.2 software package, and the experiment incorporated the Ibrahim Time Domain method to determine the vibration frequency without measuring excitation.

The investigators tested their approach on a 2-meter helicopter rotor excited by a jet of compressed air, capturing images at 1,000 Hz with the blade rotating at up to 900 RPM. The rotor's out-of-plane deformation was measured with an accuracy of 60 microns, or 0.006% of the rotor radius, and a spatial resolution of 7.2 millimeters. The results suggest that combining DIC with high-speed cameras and the Ibrahim Time Domain method is effective for experimentally determining the modal parameters of rotating systems.

DIC ADVANTAGE #2: MANY MEASUREMENT POINTS PROVIDE MORE COMPLETE DATA

DEMONSTRATED EXAMPLE - STUDYING 3-D MOVEMENTS OF FISH

DIC can be very beneficial for biological and medical studies because it can provide movement measurements that traditional techniques cannot. Researchers from Suzhou University in China are applying it to better understand the 3-D swimming movements of fish (Jiang, 2016). The researchers marked a speckle pattern onto fish and then used two Phantom high-speed cameras to collect images of the fish swimming. They collected 4,096 images and used a mathematical model of 3-D image correlation to rebuild the 3-D shape, strain, and swimming movement of the fish. Compared with methods used previously to study fish swimming, DIC provided improved data, including real-time tracking of any point on the body of the fish and surface displacement in more than one direction.

DIC ADVANTAGE #3: QUANTITATIVE DATA

DEMONSTRATED EXAMPLE – CONDUCTING LARGE-SCALE ANALYSIS AND MULTIDIRECTIONAL MOVEMENTS

Conducting large-scale analysis with traditional sensors can be onerous due to the large space covered in the analysis. Also, multidirectional movement may not be possible without additional sensors or testing. DIC techniques offer a solution. Researchers from the University of Grenoble in France used DIC for full-field analysis to study how timber-framed structures respond to seismic activity (Sieffert, 2016). This analysis involved capturing full-field displacement of a full-scale timber-framed house undergoing simulated earthquakes on a shake table. The researchers had to balance the image resolution necessary to clearly see damage while gathering measurements at a full scale and to keep in mind the large number of pictures necessary to follow dynamic loading.

The researchers used a high-speed Phantom v641 camera to track motion and Tracker software for analysis. For the most accurate DIC analysis, they used the camera's maximum resolution of 2560 x 1600

pixels, a resolution at which each pixel represents 2.16 millimeters **CHOOSING A CAMERA FOR DIC** on a wall of the house. At 150 frames-per-second (fps), an added The cameras used for DIC can make a big difference in the guality 128 gigabytes of Phantom CineMag memory allowed a 40-gigabyte of data obtained and the types of analysis possible, and the type of movie saved for each signal. For each simulated earthquake, the analysis DIC supports can also determine the best camera for the job. researchers acquired 7,599 images and tracked almost 4,000 pixels. The speckles typically used for DIC create fine high-contrast visual textures that are best imaged with high-resolution cameras that can The researchers also added contact measurement devices to the maintain a high frame rate and good image quality. For many DIC structure to measure shake table displacement. The DIC analysis provided applications, cameras with resolutions of 2 to 4 megapixels with displacements in both the x and y directions, which wasn't possible frame rates of hundreds of frames per second (fps) work well.

with the contact sensors. Also, the DIC technique exposed an opening in infill material and provided information on the flexural behavior of timber elements, which were otherwise not observable. The researchers concluded that DIC field displacement measurements provided direct proof of the seismic-resistant behavior of a filled timber-framed structure.

SOFTWARE EXPANDS DIC APPLICABILITY

Basic DIC approaches can be combined with a variety of software packages to accomplish detailed analysis for a wide variety of specific applications. For example, researchers from Sandia National Laboratories used internally developed software and a cutting-edge DIC technique to monitor how well a mechanism is operating (Palaviccini, 2016). Because applying a traditional speckle pattern with paint might alter the shape or mass of the component under analysis, they used an advanced laser-marking technique to add points of reference on the component. Keeping the beam defocused and the laser settings below a calculated threshold prevented the laser from etching or ablating the material.

The scientists modified DIC software to work with arbitrary shapes. This allows more of a component's surface to be tracked, which improves the accuracy of the analysis. The modified version was integrated into an automated vision system with a Phantom v1210 camera. This system could be used for monitoring components operating in a production unit in a manufacturing setting, for example.

Integrated Systems and DIC Software: Necessary or Not?

packages that not only integrate the camera, software, and computer, but can also connect DIC results to technical drawings, CAD models, and finite element simulations. For DIC, integrated systems are primarily composed of, at least, one or more cameras and specialized software. Most DIC software is camera agnostic, and integrators offer whichever cameras in a complete package that they feel meet the customer needs. As the cameras are essential in providing the core data, it is important to understand which cameras are included in a package in order to achieve optimal results.

System integrators offer plug and play DIC These packages can save time and make the process easier by handling workflow and guiding the user through calibration, image acquisition, and data analysis. In an industrial

Integrator Dantec Dynamics aVision mage Systems

Correlated Solutions GOM MatchID Holo3

AMETEK

Measuring the stress or strain that results from a very fast phenomenon, such as an impact or a fast loading situation, requires a different type of camera. For example, a car manufacturer can use DIC to better understand how a metal door panel reacts to various

Figure 3: Full experiment set-up



DIC Software
Q-400-DIC Standard 3D
StrainMaster 2D/3D DIC
TEMA DIC
VIC-3D
ARAMIS
MatchID 2D/Stereo
Corellistc

environment, where DIC is in constant use, an established workflow is especially critical for enabling guick measurements time and time again. While complete packages provide these benefits, they come with a higher initial cost. Another option is to purchase just the camera(s) first. That way, scientists and engineers are able to start exploring the 2-D point-based measurement capabilities included in most camera software. Once familiar with it, they can then invest in more advanced DIC processing software to fully satisfy their needs. All integrators offer "software only" solutions, and some integrators primarily offer only the software.



High-Speed Cameras Help Digital Image Correlation Show Its Strength

High-Speed Cameras Help Digital Image Correlation Show Its Strength

types of impact that simulate real-world situations. These types of applications require cameras that can image fast enough to capture the guickly changing speckle pattern. Studying impact or fast loading situations can require a trade-off in camera resolution to achieve the high frame rates needed. Cameras that acquire tens of thousands of frames per second with 1 megapixel or less resolution work well for these applications.

Some applications, such as vibration testing to discover how much a new dashboard material might vibrate under different road conditions, require extremely fast cameras. DIC can measure vibrations and a material's or part's response to vibrations in various locations over the entire analyzed field. These applications require a camera that can image at least twice as fast as the vibration frequency being measured. This means analysis of high vibration frequencies where the response to vibration is in the high thousands or tens of

Figure 4: Camera set-up of Miro 310s for experiment



Image and video courtesy of S. Piland, PhD; T. Gould, PhD; University of Southern Mississippi.

Figure 5: Video of impact at 3,333 fps

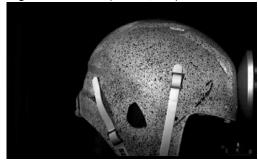


Image and video courtesy of S. Piland, PhD; T. Gould, PhD; University of Southern Mississipp

thousands of hertz — requires a camera that can image at hundreds of thousands of frames per second depending on the application.

Lighting can also influence the cameras used for DIC. If the material being analyzed is plastic or rubber, it might melt or change characteristics at increased temperatures. This means applying strong light to the sample could cause it to respond differently during analysis. A sensitive camera can lessen the amount of lighting necessary to obtain good images. It's important to also remember that the long recording times used for DIC can produce a large amount of data. Cameras with 10-gigabit download capability and fast integration with acquisition and analysis software can help ensure all the data is handled quickly.

EXAMPLE OF DIC OUTPUT AND CAPABILITIES

Researchers at the University of Southern Mississippi (USM) use 3-D

Figure 6: Video of principle strain from impact

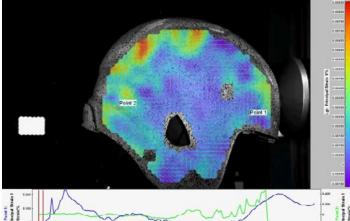




Figure 7: Video of displacement from impact

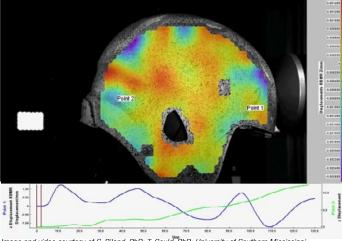


Image and video courtesy of S. Piland, PhD; T. Gould, PhD; University of Southern Mississipp

DIC to evaluate the performance of commercially available football helmets to blunt impacts common in American football. A helmet is placed on a linear impact table, where it is strapped to a simulation dummy head. The helmet is then struck by a pressurized punching device at high velocities to simulate blunt impact. The researchers used Phantom Miro 310s and Phantom v611s, with Dantec DIC software. Both the Phantom Miro 310 and the v611 are 1 megapixel cameras. Figure 3 (on the previous page) shows the complete DIC set-up and Figure 4 shows the camera set-up of the experiment.

The helmet is covered with a random speckle pattern, and the impact is captured by the Phantom Miro 310s at 3,333 fps. Figure 5 shows the slow motion video of the impact.

The Dantec software, using DIC algorithms, produced corresponding videos of the principle strain, displacement, and tangential strain caused

Figure 8: Video of tangential strain from impact

ViSiON

RESEARCH

MATERIALS ANALYSIS DIVISION

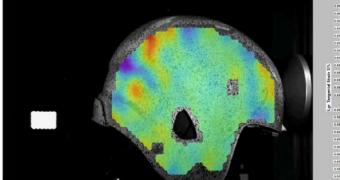


Image and video courtesy of S. Piland, PhD; T. Gould, PhD; University of Southern Mississippi

ABOUT VISION RESEARCH

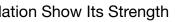
Vision Research offers the broadest range of cameras to meet industry needs, including the versatile Phantom Miro family, the v-series, and the high-powered Ultrahigh-speed Series of camera. Phantom Miros are a line of small, rugged, high-speed cameras with 1-, 2-, or 4-megapixel CMOS sensors that can be easily mounted, when needed, to provide multiple angles at once. The Phantom Miro Lab Series is designed specifically for laboratory applications where high-speed imaging files can be immediately saved to a computer for viewing and analysis. The tiny Miro N5 camera is small enough to fit inside of an object to gain an even larger amount of data with imaging files that are immediately available. The Phantom UHS-Series provide up to 25 Gpx/second and superb sensitivity, for applications that require the highest performance.

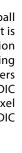
PHANTOM

All Phantom cameras include software and hardware compatible with third party integrator equipment, facilitating data fusion from a variety of sources and signals with results that are time-stamped.

VISION

METEK





References

Figure 3-8 courtesy of S. Piland, PhD; T. Gould, PhD; University of Southern Mississippi.

Figure 1 & 2 images courtesy of C.Y. Chang; L.C. Chen; W.C. Lee; and C.C. Ma. 2015,

Measuring Full-Field Deformation and Vibration Using Digital Image Correlation.

by the impact. Figures 6, 7, and 8 show the corresponding videos.

development of potentially safer helmets.

3-D DIC provides this research effort with quantitative data of

the entire helmet performance to blunt impacts, influencing the

In summary, DIC can provide full-field, quantitative information

about stress, strain, and vibration that isn't available from other

techniques. With the right cameras and software, this flexible

technique can be used to measure extremely fast changes for a

variety of applications and can greatly expand research results.

S.S. Rizo-Patron, 2015, Operational Modal Analysis of a Rotating Cantilever Beam Using High-Speed Digital Image Correlation, https://repositories.lib.utexas.edu/handle/2152/34125.

M. Jiang, C. Qian, W. Yang, 2016, Fish Body Surface Data Measurement Based on 3-D Digital Image Correlation. Proc. SPIE 9903. Seventh International Symposium on Precision Mechanical Measurements, 99030W; http://spie.org/Publications/Proceedings/ Paper/10.1117/12.2211353.

Y. Sieffert, F. Vieux-Champagne, S. Grange, P. Garnier, J.-C. Duccini, L. Daudeville, 2016, Traditional Timber-Framed Infill Structure Experimentation with Four Scales Analysis (To Connection from a House Scale) in Historical Earthquake-Resistant Timber Framing in the Mediterranean Area, Volume 1 of the series Lecture Notes in Civil Engineering, pp 287-297. http://link.springer.com/chapter/10.1007/978-3-319-39492-3_24.

M. Palaviccini, D.Z. Turner, M. Herzberg, 2016, Digital Image Correlation for Performance Monitoring, United States, http://www.osti.gov/scitech/biblio/1238316.

Vision Research designs and manufactures digital high-speed cameras with the combination of light-sensitivity, image resolution, acquisition speed, and image quality necessary to analyze the high-speed fluctuations of objects during DIC testing. Vision Research is a business unit of the Materials Analysis Division of AMETEK Inc.

10410	

++774	
*****	11
20400	
10408	
	26
10100	
88.768	14
88768	
10100	2
00100	14
86852	
80000	
80158	
	-
*****	*